


REPUBLIC OF THE PHILIPPINES PHILIPPINE STATISTICS AUTHORITY BATANES PROVINCIAL STATISTICAL OFFICE





REFERENCE NO.: 202509-IG-016

MARCH 2025 SUMMARY INFLATION REPORT Bottom 30% Income Households, Consumer Price Index (2018=100)



The inflation rate for the Bottom 30% income households in the province of Batanes decelerated in March 2025 at 4.3 percent, a decrease of 0.2 percentage points from 4.5 percent in February 2025. Inflation in the province in March 2024 is relatively lower by 0.9 percentage points at 3.4 percent.



-0 An index of 137.0 in March 2025 means

CONSUMER PRICE INDEX

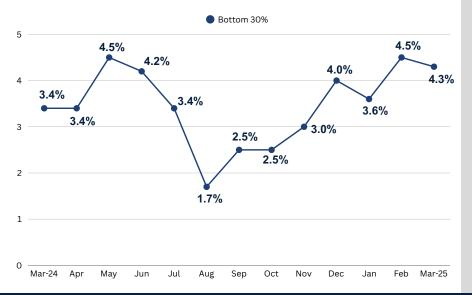
that consumer prices on the average have increased by 37.0 percent from 2018.



5 PURCHASING POWER OF PESO

In March 2025, the purchasing power of the peso is 73 centavos, or one peso in 2018 is worth 73 centavos in March 2025.

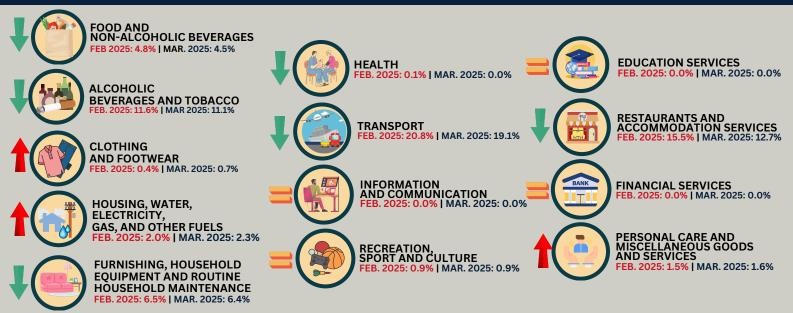
Average Inflation Rates for the Bottom 30% Income Households, Batanes, All Items



MAJOR DRIVERS OF TREND IN THE PROVINCE'S INFLATION FOR **BOTTOM 30% INCOME HOUSEHOLD**



INFLATION BY MAJOR COMMODITY GROUP





National Rd., Brgy. Ihubok 1 (Kaychanarianan), 3900, Basco, Batanes



