


Republic of the Philippines **Philippine Statistics Authority** Batanes Provincial Statistical Office

## DATE OF RELEASE: 08 MAY 2025



## **REFERENCE NO.: 202509-IG-018**

APRIL 2025 SUMMARY INFLATION REPORT Bottom 30% Income Households, Consumer Price Index (2018=100)



The inflation rate for the Bottom 30% income households in the province of Batanes decelerated further in April 2025 at 3.0 percent, a decrease of 1.3 percentage points from 4.3 percent in March 2025. Inflation in the province in April 2024 is relatively higher by 0.4 percentage points at 3.4 percent.



An index of 134.5 in April 2025 means that

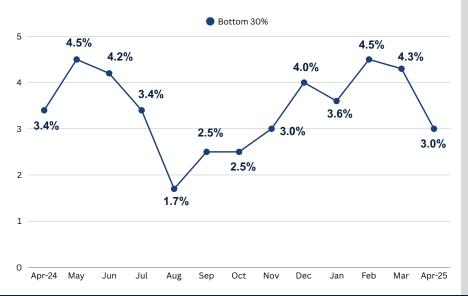
**CONSUMER PRICE INDEX** 

consumer prices on the average have increased by 34.5 percent from 2018.

PURCHASING POWER OF PESO

In April 2025, the purchasing power of the peso is 74 centavos, or one peso in 2018 is worth 74 centavos in April 2025.

## Average Inflation Rates for the Bottom 30% Income Households, Batanes, All Items

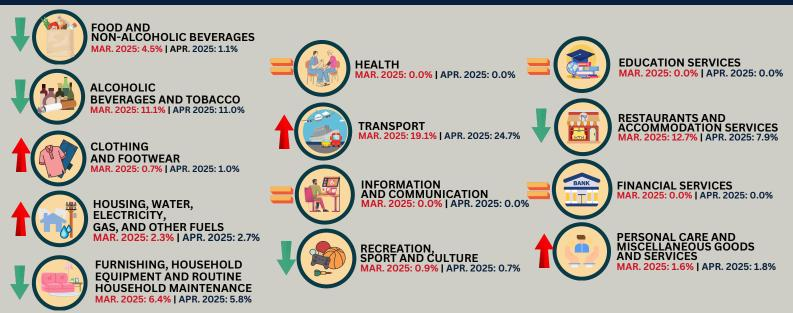


#### MAJOR DRIVERS OF TREND IN THE PROVINCE'S INFLATION FOR BOTTOM 30% INCOME HOUSEHOLD





# **INFLATION BY MAJOR COMMODITY GROUP**





National Rd., Brgy. Ihubok 1 (*Kaychanarianan*), 3900, Basco, Batanes

0928 733 5226 | 0995 016 1926

